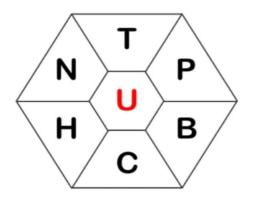
SAINT JOHN'S ACADEMY, ALLAHABAD CLASS I SEC. _____ SUMMER HOLIDAY HOMEWORK 2025-26

Name :	Adm Code.

[Note: The summer holiday homework is to be done on these sheets only and submitted to the Class teacher on the first day when the School reopens.]
Children must revise the portion taught from April and May 2025.

ENGLISH LANGUAGE

Q.1. Frame three letter words from the alphabets given in the hexagon:




1. _____

2. _____

3.

4. _____

Q.2. Colour the picture and name them:




Q.3. Read the passage and answer the question:-

Nancy and her family went to the zoo. She is six years old. She loves animals. At the zoo, Nancy saw many animals. Her favourite animal is elephant. She had a lot of fun in the zoo.

Q.1. Who went to the zoo?	
Ans	
Q.2. How old is Nancy?	
Ans	
Q.3. Which is her favourite animal?	
Ans.	

Q.4) Describe the given picture in three sentences with the help of the clues.



Practice one page of cursive writing on a daily basis.

ENGLISH LITERATURE

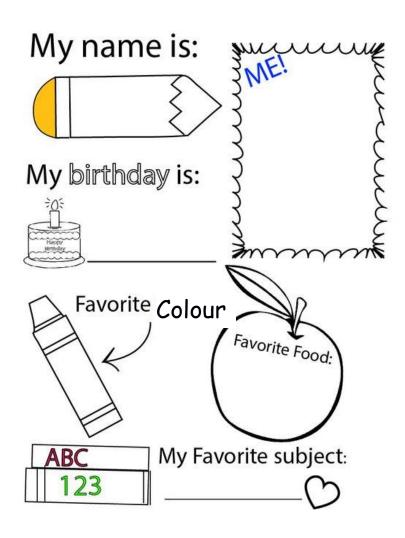
NOTE: Read chapter 1. Hello!, and chapter 3- 'How Many?'

A) Fi	ill in the blanks wit	suitable words:
1. M	y name is	I can run fast.
2. Bii	rdie can't	
B) A :	nswer the following	questions:
1. W	hat can Birdie do ?	
Ans.		
2. W	ho is Smarty ?	
Ans.		
Fram	ne meaningful sente	nces from the words given below:
1)	family:	
2)	fast :	
Writ	e the meanings of th	e following words :
1.	love	
2.	swim	
3.	fast	
<u> </u>		
(A Q	rence to context: (a) "Jumbo sees five) (b) From which lessed ins.	apples." on has this line been taken ?
	ns 2.2) Who is jumbo ?	
<u>,</u>	(.2) vviio is juilibo !	

ENVIRONMENTAL STUDIES

[Read Ch-1. 'About Me' and Ch.2. 'Others in my World']
Q.1) Fill in the blanks:

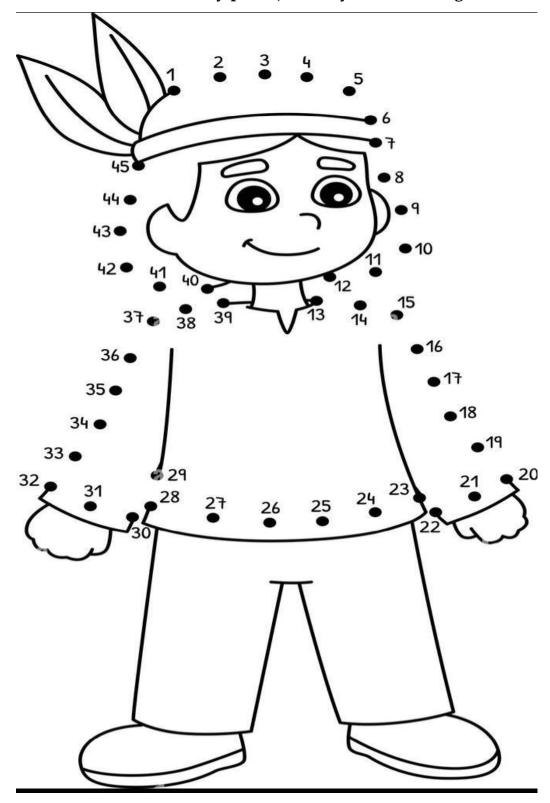
All About ME!



Q.2) Draw and colour three things that help you stay fit:

e.g fruits, skipping rope, running shoes etc.

Q.3) Join the dots and label the body parts (head, eyes, hands, legs, ears, nose):

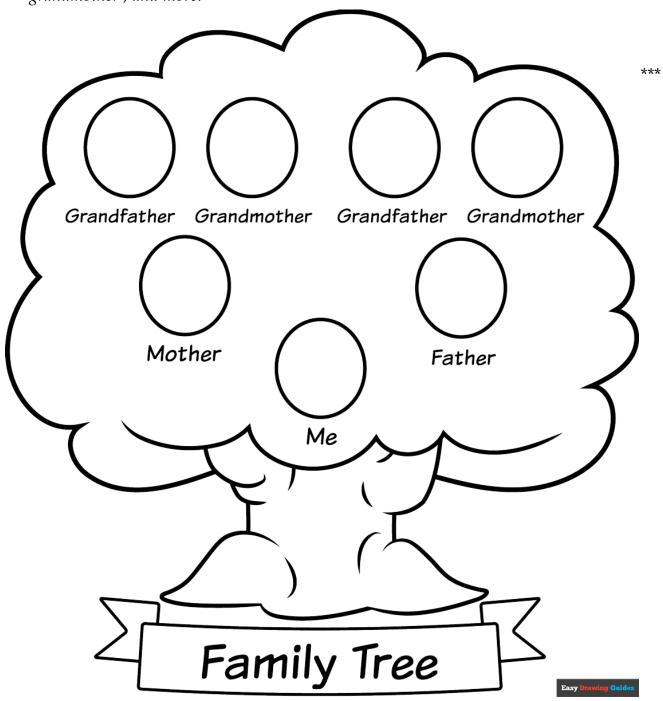


Q.4) Circle the Sense Organs only: (With Green Colour)

Hair Eyes Nose Shirt Ears Elbow Tongue Pants Toes

Q.5) Creative Framing


"Grow your Family Tree by writing name of your Mummy, Papa, grandfather, grandmother, and more.



COMPUTER SCIENCE

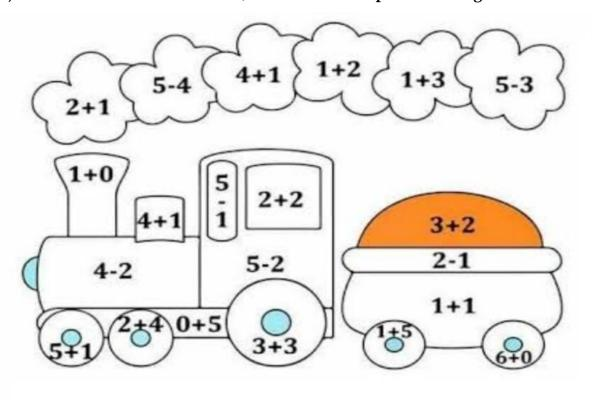
Q.1) Look at the picture and fill in the blanks.

1. This is	a					
2. It is a si	mart					3
3. It is a _	thing.					別便
Q.2. Read tl	he clues and guess the na	ame of th	ie plac	es where c	omputers a	are used :
1. Mak	ing bills:		S			
2. Rese	rvation of tickets:		A			
3. Mak	ing medical reports of pa	tients:	H			
4. Keep	oing records in a library :		S			
	er the following question are machines?	ıs:				
Ans						
Q.2) What is	s an abacus ?					
Ans						
Q.4. Draw o	or paste any three types o	of comput	ers an	d name the	em.	
]				
		The second secon				



Note: Learn tables 2 to 5

Q.1) Add or subtract as mentioned, and with the help of the hint given at the bottom:



red: 1 pink: 2 brown: 3 yellow: 4 orange: 5 black: 6

Q.2) Write the number names of the following numbers :

- (a) 11:_____
- (b) 20 : ____

Q.3) Arrange in ascending order:

4, 11, 9, 16

Q.4) Arrange in descending order:

3, 7, 12, 5

Q.5) Write what comes before, after and in between?

a) 6 ____


b) 5 _____

c) ____10

- d) 2 _____4
- e) 18 _____ 20

f) 15____

Q.6) Fill in the missing numbers :



Q.7) Fill in the boxes :
